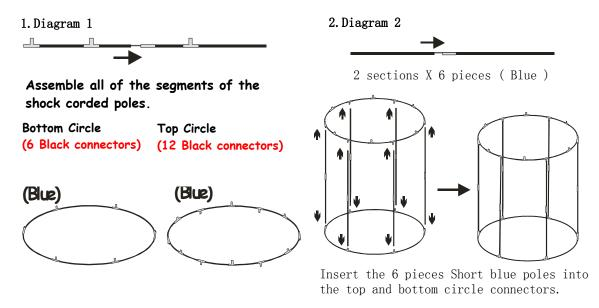
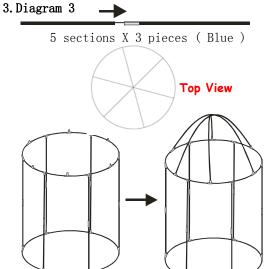
BAZOONGI KIDS^{IX}

Woodland Fairy House Item #11119

Woodland Fairy House is one of our latest Bazoongi Kids Play Structures. It is made of industrial approved spun bonded material of bright and rich colours. Our innovative design allows for easy assembly, and he revolutionary G3 poles Add strength to the Structure. Enjoy your Play Structure and be sure to contact us for any further information.

PLEASE READ ALL OF THE DIRECTIONS PRIOR TO ASSEMBLY. DO NOT APPLY EXCESS FORCE TO THE POLES DURING ASSEMBLY, ASSEMBLE WITH ADULT SUPERVISION ONLY.






Insert the 3 pieces Long blue poles into the top circle connectors. Do so by inserting the pole into one connector and shaping the pole in an arch to the connector directly opposite.

4. Diagram 4

- a. Cover the shell onto the frame.
- b. Slide the bottom circle of the frame into the pole sleeve on the bottom of tent body.



c. Attach the floor sheet below tent body by Velcro sewn on the sheet.

Now, you can attach all four colorful detachable fairies onto tent body by attaching the Velcro sewn onto the tent body and the detachables themselves.

Care & Safety Instructions

- . This item is for indoor use only. Direct Sunlight can degrade the material.
- . Do not Wash! Clean only with damp cloth!
- . Never Store Wet. Store in a cool dry location.
- . Keep this tent away from heat sources or open flame.

BAZOONGI KIDS LLC 3970 Lindbergh Drive, Addison, TX, 75001, USA Toll Free:1-800-206-5611 Website: www.bazoongi.com